

Major Road:ARBUTUS ROADMinor Road:HARO ROADMunicipality:District of Saanich

File Name: Arbutus Road And Haro Road - February 2023.xlsx

**Location #**: TIN000297 **Count ID**: 2023004

Date: February 28, 2023

Day-of-week: Tuesday

Intersection Type: 4-leg
Signalized: No

Weather: Rain in morning, Partly cloudy, 5°

Vehicle Classification: Car, Trucks, Pedestrian, Bikes

Time of Day	Start	End	Duration
AM	07:30	09:30	02:00
MD	-	-	-
PM	14:00	18:00	04:00
Total	07:30	18:00	06:00

#### **Notes**

#### Comments

#### Arbutus Road And Haro Road - February 2023 - TMC

Tue Feb 28, 2023

Full Length (7:30 AM-9:30 AM, 2 PM-6 PM)

All Classes (Motorcycles, Lights, Single-Unit Trucks, Articulated Trucks, Buses, Pedestrians, Bicycles on Road,

Bicycles on Crosswalk)

All Movements

ID: 1045632, Location: 48.46778, -123.297829, Site Code:

TIN000297



## McElhanney

Provided by: McElhanney Kamloops 710 Laval Crescent, Kamloops, BC, V2C5P3, CA

Leg	Arbutu	s Rd				Haro Ro	i				Arbutus	s Rd					Haro Ro	l					
Direction	Southb	ound				Westbo	und				Northb	ound					Eastbou	nd					
Time	R	T	L	U	<b>App</b> Ped*	R	T	LU	J <b>Арг</b>	Ped*	R	T	LU	J A	App I	ed*	R	T	L	U	App F	ed*	Int
2023-02-28 7:30AM	1	13	4	0	<b>18</b> 1	1	0	1 (	) 2	2 0	2	10	1	0	13	0	1	0	3	0	4	0	37
7:45AM	1	13	7	0	<b>21</b> 0	3	0	4 (	) 7	7 0	8	9	4	0	21	0	0	0	3	0	3	1	52
Hourly Total	2	26	11	0	<b>39</b> 1	4	0	5 (	) 9	0	10	19	5	0	34	0	1	0	6	0	7	1	89
8:00AM	4	18	9	0	<b>31</b> 2	5	0	3 (	3 (	0	6	22	0	0	28	0	0	1	1	0	2	2	69
8:15AM	10	16	10	0	<b>36</b> 1	7	1	2 (	) 10	) 1	3	38	9	0	50	0	3	0	6	0	9	0	105
8:30AM	41	27	3	0	<b>71</b> 1	5	0	2 (	) 7	7 0	4	28	15	0	47	0	7	1	16	0	24	3	149
8:45AM	21	15	5	0	<b>41</b> 5	2	1	2 (	) 5	0	2	19	12	0	33	0	23	2	31	0	56	2	135
Hourly Total	76	76	27	0	<b>179</b> 9	19	2	9 (	30	1	15	107	36	0 1	158	0	33	4	54	0	91	7	458
9:00AM	6	20	4	0	<b>30</b> 2	4	0	0 (	) 4	0	2	17	2	0	21	0	2	1	7	0	10	1	65
9:15AM	2	12	3	0	<b>17</b> 0	5	0	2 (	) 7	7 0	0	17	3	0	20	1	6	0	5	0	11	4	55
9:30AM	0	0	0	0	<b>0</b> 0	0	0	0 (	) (	0	0	0	0	0	0	0	0	0	0	0	0	0	(
Hourly Total	8	32	7	0	<b>47</b> 2	9	0	2 (	) 11	0	2	34	5	0	41	1	8	1	12	0	21	5	120
2:00PM	3	21	4	0	<b>28</b> 5	2	0	5 (	) 7	7 0	2	35	3	0	40	0	1	0	1	0	2	3	77
2:15PM	19	23	6	0	<b>48</b> 1	3	0	4 (	) 7	7 0	3	27	6	0	36	0	1	0	3	0	4	2	95
2:30PM	16	22	2	0	<b>40</b> 4	1	2	4 (			_	25			43	0	8	0	19	0	27	1	11
2:45PM	7	33	7	0	<b>47</b> 7	1	0	3 (			1	36			38	0	13	2	19	0	34	4	12:
Hourly Total	45	99	19	0	<b>163</b> 17	7	2	16 (			9	123			157	0	23	2	42	0	67	10	412
3:00PM	3	27	6	0	<b>36</b> 0	5	0	2 (			_	43			48	0	7	0	6	0	13	3	104
3:15PM	7	31	4	0	<b>42</b> 1	2	0	0 (			-	30			36	0	1	0	9	0	10	5	9
3:30PM	2	37	2	0	<b>41</b> 1	4	1	3 (			_	34			41	0	3	0	5	0	8	2	98
3:45PM	3	22	3	0	<b>28</b> 1	4	0	6 (			+	37			46	0	2	0	7	0	9	4	93
Hourly Total	15	117	15	0	<b>147</b> 3	15	1	11 (				144			171	0	13	0	27	0	40	14	38
4:00PM	4	38	3	0	<b>45</b> 3	8	0	5 (			_	28			35	0	5	0	5	0	10	2	103
4:15PM	6	15	4	0	<b>25</b> 3	6	1	4 (			-	37			42	0	5	0	4	0	9	3	87
4:30PM	5	37	6	0	<b>48</b> 1	2	0	2 (			_	31			39	0	2	0	6	0	8	1	99
4:45PM	7	21	1	0	<b>29</b> 0		0	4 (				24			32	0	4	0	7	0	11	2	84
	_					24													22	0	38	_	373
Hourly Total	22	111	14	0			0	15 (				120			148	0	16 7	0		0		8	
5:00PM	10	27	4	0	41 1	4					-	31			37	0		1	5		13	4	90
5:15PM	2	38	0	0	<b>40</b> 2	2	0	3 (			+	17			21	0	4	0	6	0	10	0	70
5:30PM	6	18	3	0	<b>27</b> 0		0	1 (			-	36			40	0	1	0	5	0	6	2	75
5:45PM	5	23	1	0	<b>29</b> 0	2	0	2 (				24			26	1	1	0	3	0	4	1	63
Hourly Total	23	106	8	0	<b>137</b> 3	9	0	7 (	) 16	0	10	108	6	0 1	124	1	13	1	19	0	33	7	310
Total	191	567	101	0	<b>859</b> 42	87	6	65 (		2	_	655			333	2	107	8	182	0	297	52	214
% Approach	22.2%	66.0%	11.8% (	0%		55.1%	3.8% 4	41.1% 0%	6 ·	-	8.9%	78.6%	12.5% 09	6	-	-	36.0%	2.7% 6	1.3% (	)%	-	-	
% Total	8.9%	26.4%	4.7% (	0% 4	0.0% -	4.1%	0.3%	3.0% 0%	6 <b>7.4%</b>	-	3.4%	30.5%	4.8% 09	% <b>38.</b> 8	8%	-	5.0%	0.4%	8.5% (	)% 1	3.8%	-	
Motorcycles	0	0	0	0	0 -	0	0	0 (	) (	-	0	0	0	0	0	-	0	0	0	0	0	-	(
% Motorcycles	0%	0%	0% (	0%	0% -	0%	0%	0% 0%	6 <b>0%</b>	· -	0%	0%	0% 0%	6 (	0%	-	0%	0%	0% (	)%	0%	-	09
Lights	189	536	99	0	824 -	85	6	64 (	155	<b>.</b>	72	620	101	0 7	793	-	105	8	180	0	293	-	2065
% Lights	99.0%	94.5%	98.0% (	0% 9	5.9% -	97.7% 1	100% 9	98.5% 0%	6 <b>98.1%</b>	-	97.3%	94.7% !	97.1% 09	6 <b>95.</b> 2	2%	-	98.1% 1	.00% 9	8.9% (	)% <b>9</b>	8.7%	- 9	96.2%
Single-Unit Trucks	1	4	1	0	6 -	0	0	0 (	) (	-	0	5	0	0	5	-	1	0	1	0	2	-	13
% Single-Unit Trucks	0.5%	0.7%	1.0% (	0%	0.7% -	0%	0%	0% 0%	6 <b>0%</b>	-	0%	0.8%	0% 0%	6 <b>0.</b> 6	6%	-	0.9%	0%	0.5% (	)%	0.7%	_	0.6%
Articulated Trucks	0	0	0	0	0 -	0	0	0 (	) (	-	0	1	0	0	1	-	0	0	0	0	0	-	
% Articulated Trucks	0%	0%	0% (	0%	0% -	0%	0%	0% 0%	6 <b>0%</b>	-	0%	0.2%	0% 0%	6 <b>0.</b> 1	1%	-	0%	0%	0% (	)%	0%	-	0%
Buses	1	19	1	0	21 -	1	0	0 (	) 1	-	0	18	0	0	18	-	0	0	1	0	1	_	4
% Buses	0.5%	3.4%	1.0% (	0%	2.4% -	1.1%	0%	0% 0%	6 <b>0.6%</b>	-	0%	2.7%	0% 0%	6 <b>2.</b> 2	2%	-	0%	0%	0.5% (	)%	0.3%	_	1.9%
Bicycles on Road	0	8	0	0	8 -	1	0	1 (	) 2	2 -	2	11	3	0	16	-	1	0	0	0	1	-	2
% Bicycles on Road	0%	1.4%	0% (	0%	0.9% -	1.1%	0%	1.5% 0%	6 <b>1.3%</b>	-	2.7%	1.7%	2.9% 09	6 1.9	9%	-	0.9%	0%	0% 0	)%	0.3%	-	1.39
Pedestrians	-	-	-	-	- 42	-	-	-		- 2	-	-	-	-	-	2	-	-	-	-	-	52	
% Pedestrians	-	-	-	-	- 100%	-	-	-		- 100%	-	-	-	-	- 10	00%	-	-	-	-	- 10	00%	
Bicycles on Crosswalk	-	-	-	-	- 0	-	-	-		- 0	_	-	-	-	-	0	-	-	-	-	-	0	
% Bicycles on Crosswalk	-	_	_	-	- 0%	-	_	-		- 0%	-	_	-	-	-	0%	_	_	_	-	_	0%	
	1																					0.0	

 $<sup>^*</sup>$ Pedestrians and Bicycles on Crosswalk. L: Left, R: Right, T: Thru, U: U-Turn

### Arbutus Road And Haro Road - February 2023

- TMC

Tue Feb 28, 2023 Full Length (7:30 AM-9:30 AM, 2 PM-6 PM) All Classes (Motorcycles, Lights, Single-Unit Trucks, Articulated Trucks, Buses, Pedestrians, Bicycles on Road, Bicycles on Crosswalk) All Movements

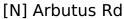
ID: 1045632, Location: 48.46778, -123.297829, Site

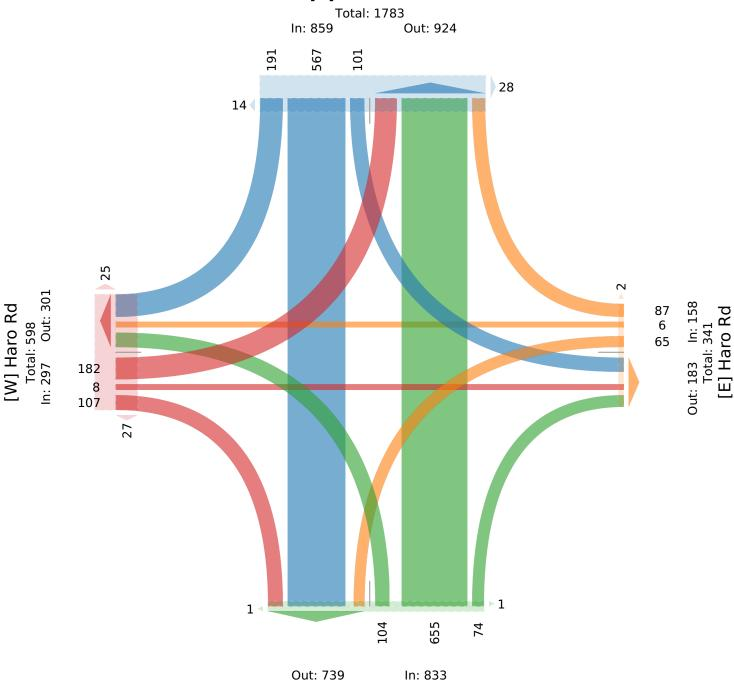
Code: TIN000297



# McElhanney

Provided by: McElhanney Kamloops 710 Laval Crescent, Kamloops, BC, V2C5P3, CA





Out: 739 In: 833 Total: 1572 [S] Arbutus Rd

### Arbutus Road And Haro Road - February 2023 - TMC

Tue Feb 28, 2023

AM Peak (8 AM - 9 AM) - Overall Peak Hour

All Classes (Motorcycles, Lights, Single-Unit Trucks,

Articulated Trucks, Buses, Pedestrians, Bicycles on Road, Bicycles on Crosswalk)

All Movements

ID: 1045632, Location: 48.46778, -123.297829, Site Code:

TIN000297



## McElhanney

Provided by: McElhanney Kamloops 710 Laval Crescent, Kamloops, BC, V2C5P3, CA

Leg	Arbutus	s Rd					Haro R	d					Arbuti	ıs Rd					Haro F	₹d					
Direction	Southbo	ound					Westbo	und					Northl	oound					Eastbo	und					
Time	R	T	L	U	App	Ped*	R	T	L	U	App	Ped*	R	T	L	U	App I	Ped*	R	T	L	U	App	Ped*	Int
2023-02-28 8:00AM	4	18	9	0	31	2	5	0	3	0	8	0	6	22	0	0	28	0	0	1	1	0	2	2	69
8:15AM	10	16	10	0	36	1	7	1	2	0	10	1	3	38	9	0	50	0	3	0	6	0	9	0	105
8:30AM	41	27	3	0	71	1	5	0	2	0	7	0	4	28	15	0	47	0	7	1	16	0	24	3	149
8:45AM	21	15	5	0	41	5	2	1	2	0	5	0	2	19	12	0	33	0	23	2	31	0	56	2	135
Total	76	76	27	0	179	9	19	2	9	0	30	1	15	107	36	0	158	0	33	4	54	0	91	7	458
% Approach	42.5%	42.5%	15.1%	0%	-	-	63.3%	6.7%	30.0% (	)%	-	-	9.5%	67.7%	22.8%	0%	-	-	36.3%	4.4%	59.3%	0%	-	-	-
% Total	16.6%	16.6%	5.9%	0% 3	39.1%	-	4.1%	0.4%	2.0% (	)%	6.6%	-	3.3%	23.4%	7.9%	0%:	34.5%	-	7.2%	0.9%	11.8%	0% <b>1</b>	9.9%	-	-
PHF	0.463	0.704	0.675	-	0.630	-	0.679	0.500	0.750	-	0.750	-	0.625	0.697	0.600	-	0.785	-	0.359	0.500	0.435	-	0.406	-	0.767
Motorcycles	0	0	0	0	0	-	0	0	0	0	0	-	0	0	0	0	0	-	0	0	0	0	0	-	0
% Motorcycles	0%	0%	0%	0%	0%	-	0%	0%	0% (	)%	0%	-	0%	0%	0%	0%	0%	-	0%	0%	0%	0%	0%	-	0%
Lights	76	73	26	0	175	-	18	2	9	0	29	-	15	102	36	0	153	-	33	4	54	0	91	-	448
% Lights	100%	96.1%	96.3%	0% 9	97.8%	-	94.7%	100%	100% (	)% 9	96.7%	-	100%	95.3%	100%	0% 9	96.8%	-	100%	100%	100%	0%	100%	-	97.8%
Single-Unit Trucks	0	1	0	0	1	-	0	0	0	0	0	-	0	3	0	0	3	-	0	0	0	0	0	-	4
% Single-Unit Trucks	0%	1.3%	0%	0%	0.6%	-	0%	0%	0% (	)%	0%	-	0%	2.8%	0%	0%	1.9%	-	0%	0%	0%	0%	0%	-	0.9%
Articulated Trucks	0	0	0	0	0	-	0	0	0	0	0	-	0	0	0	0	0	-	0	0	0	0	0	-	0
% Articulated Trucks	0%	0%	0%	0%	0%	-	0%	0%	0% (	)%	0%	-	0%	0%	0%	0%	0%	-	0%	0%	0%	0%	0%	-	0%
Buses	0	2	1	0	3	-	1	0	0	0	1	-	0	1	0	0	1	-	0	0	0	0	0	-	5
% Buses	0%	2.6%	3.7%	0%	1.7%	-	5.3%	0%	0% (	)%	3.3%	-	0%	0.9%	0%	0%	0.6%	-	0%	0%	0%	0%	0%	-	1.1%
Bicycles on Road	0	0	0	0	0	-	0	0	0	0	0	-	0	1	0	0	1	-	0	0	0	0	0	-	1
% Bicycles on Road	0%	0%	0%	0%	0%	-	0%	0%	0% (	)%	0%	-	0%	0.9%	0%	0%	0.6%	-	0%	0%	0%	0%	0%	-	0.2%
Pedestrians	-	-	-	-	-	9	-	-	-	-	-	1	-	-	-	-	-	0	-	-	-	-	-	7	
% Pedestrians	-	-	-	-	- 1	100%	-	-	-	-	-	100%	-	-	-	-	-	-	-	-	-	-	- 1	100%	-
Bicycles on Crosswalk	-	-	-	-	-	0	-	-	-	-	-	0	-	-	-	-	-	0	-	-	-	-	-	0	
% Bicycles on Crosswalk	-	-	-	-	-	0%	-	-	-	-	-	0%	-	-	-	-	-	-	-	-	-	-	-	0%	-

<sup>\*</sup>Pedestrians and Bicycles on Crosswalk. L: Left, R: Right, T: Thru, U: U-Turn

### Arbutus Road And Haro Road - February 2023

- TMC

Tue Feb 28, 2023

AM Peak (8 AM - 9 AM) - Overall Peak Hour All Classes (Motorcycles, Lights, Single-Unit Trucks, Articulated Trucks, Buses, Pedestrians, Bicycles on Road, Bicycles on Crosswalk) All Movements

ID: 1045632, Location: 48.46778, -123.297829, Site

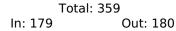
Code: TIN000297

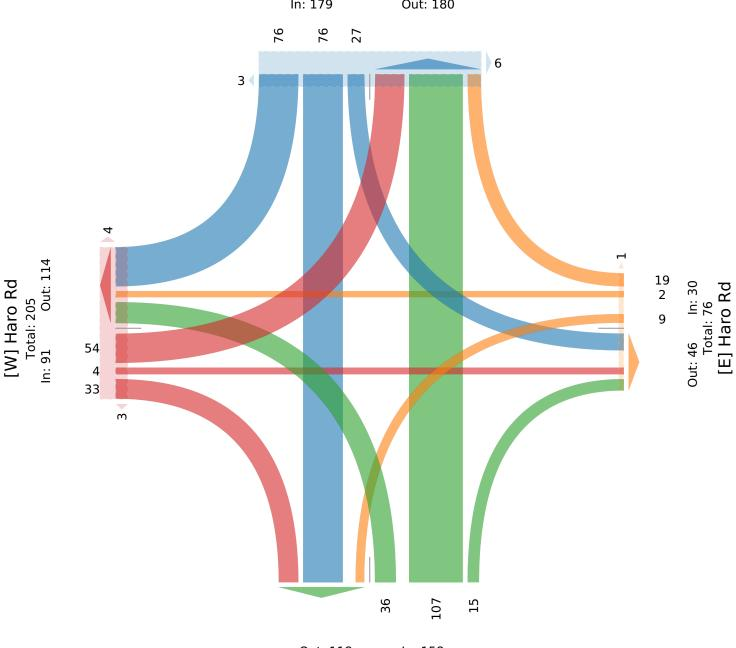


# McElhanney

Provided by: McElhanney Kamloops 710 Laval Crescent, Kamloops, BC, V2C5P3, CA







Out: 118 In: 158 Total: 276 [S] Arbutus Rd

### Arbutus Road And Haro Road - February 2023 - TMC

Tue Feb 28, 2023

PM Peak (2:15 PM - 3:15 PM)

All Classes (Motorcycles, Lights, Single-Unit Trucks, Articulated Trucks, Buses, Pedestrians, Bicycles on Road, Bicycles on Crosswalk)

All Movements

ID: 1045632, Location: 48.46778, -123.297829, Site Code:

TIN000297



## McElhanney

Provided by: McElhanney Kamloops 710 Laval Crescent, Kamloops, BC, V2C5P3, CA

Leg	Arbutus	s Rd					Haro R	d					Arbutı	ıs Rd				Haro R	d					
Direction	Southb	ound					Westbo	und					Northl	oound				Eastbou	ınd					
Time	R	T	L	U	App	Ped*	R	T	L	U	App	Ped*	R	T	L	U	App Ped*	R	T	L	U	App	Ped*	Int
2023-02-28 2:15PM	19	23	6	0	48	1	3	0	4	0	7	0	3	27	6	0	<b>36</b> (	1	0	3	0	4	2	95
2:30PM	16	22	2	0	40	4	1	2	4	0	7	0	3	25	15	0	<b>43</b> (	8	0	19	0	27	1	117
2:45PM	7	33	7	0	47	7	1	0	3	0	4	1	1	36	1	0	38 (	13	2	19	0	34	4	123
3:00PM	3	27	6	0	36	0	5	0	2	0	7	0	3	43	2	0	48 (	7	0	6	0	13	3	104
Total	45	105	21	0	171	12	10	2	13	0	25	1	10	131	24	0	<b>165</b> (	29	2	47	0	78	10	439
% Approach	26.3%	61.4%	12.3%	0%	-	-	40.0%	8.0%	52.0% (	)%	-	-	6.1%	79.4%	14.5% (	)%	-	- 37.2%	2.6%	60.3%	0%	-	-	-
% Total	10.3%	23.9%	4.8%	0% 3	39.0%	-	2.3%	0.5%	3.0% (	)%	5.7%	-	2.3%	29.8%	5.5% (	)% 3	37.6%	- 6.6%	0.5%	10.7%	0% 1	7.8%	-	-
PHF	0.592	0.780	0.750	-	0.899	-	0.500	0.250	0.813	- (	0.893	-	0.833	0.794	0.423	-	0.883	0.538	0.250	0.618	- (	0.566	-	0.874
Motorcycles	0	0	0	0	0	-	0	0	0	0	0	-	0	0	0	0	0	- 0	0	0	0	0	-	0
% Motorcycles	0%	0%	0%	0%	0%	-	0%	0%	0% (	)%	0%	-	0%	0%	0% (	)%	0%	- 0%	0%	0%	0%	0%	-	0%
Lights	45	99	21	0	165	-	10	2	13	0	25	-	10	123	22	0	155	- 28	2	47	0	77	-	422
% Lights	100%	94.3%	100%	0% 9	96.5%	-	100%	100%	100% (	)%:	100%	-	100%	93.9%	91.7% (	)% <b>9</b>	3.9%	96.6%	100%	100%	0% <b>9</b>	8.7%	-	96.1%
Single-Unit Trucks	0	1	0	0	1	-	0	0	0	0	0	-	0	1	0	0	1	- 0	0	0	0	0	-	2
% Single-Unit Trucks	0%	1.0%	0%	0%	0.6%	-	0%	0%	0% (	)%	0%	-	0%	0.8%	0% (	)%	0.6%	- 0%	0%	0%	0%	0%	-	0.5%
Articulated Trucks	0	0	0	0	0	-	0	0	0	0	0	-	0	0	0	0	0	- 0	0	0	0	0	-	0
% Articulated Trucks	0%	0%	0%	0%	0%	-	0%	0%	0% (	)%	0%	-	0%	0%	0% (	)%	0%	- 0%	0%	0%	0%	0%	-	0%
Buses	0	3	0	0	3	-	0	0	0	0	0	-	0	3	0	0	3	- 0	0	0	0	0	-	6
% Buses	0%	2.9%	0%	0%	1.8%	-	0%	0%	0% (	)%	0%	-	0%	2.3%	0% (	)%	1.8%	- 0%	0%	0%	0%	0%	-	1.4%
Bicycles on Road	0	2	0	0	2	-	0	0	0	0	0	-	0	4	2	0	6	- 1	0	0	0	1	-	9
% Bicycles on Road	0%	1.9%	0%	0%	1.2%	-	0%	0%	0% (	)%	0%	-	0%	3.1%	8.3% (	)%	3.6%	3.4%	0%	0%	0%	1.3%	-	2.1%
Pedestrians	-	-	-	-	-	12	-	-	-	-	-	1	-	-	-	-	- (	-	-	-	-	-	10	
% Pedestrians	-	-	-	-	-	100%	-	-	-	-	- 1	100%	-	-	-	-	-	-	-	-	-	- 1	.00%	-
Bicycles on Crosswalk	-	-	-	-		0	-	-	-	-	-	0	_	-	_	-	- (	-	-	-	-	-	0	
% Bicycles on Crosswalk	-	-	-	-	-	0%	-	-	-	-	-	0%	-	-	-	-	-		-	-	-	-	0%	-

<sup>\*</sup>Pedestrians and Bicycles on Crosswalk. L: Left, R: Right, T: Thru, U: U-Turn

### Arbutus Road And Haro Road - February 2023

- TMC

[W] Haro Rd

Tue Feb 28, 2023 PM Peak (2:15 PM - 3:15 PM) All Classes (Motorcycles, Lights, Single-Unit Trucks, Articulated Trucks, Buses, Pedestrians, Bicycles on Road, Bicycles on Crosswalk) All Movements

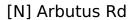
ID: 1045632, Location: 48.46778, -123.297829, Site

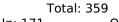
Code: TIN000297

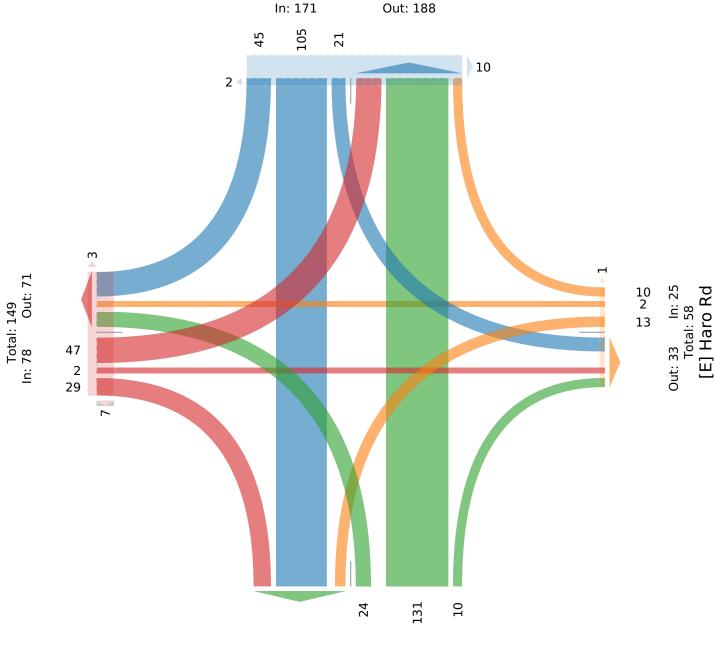


# McElhanney

Provided by: McElhanney Kamloops 710 Laval Crescent, Kamloops, BC, V2C5P3, CA







Out: 147 In: 165 Total: 312 [S] Arbutus Rd